

# Acoustically Transparent Hearing Device: Towards Integration of Individualized Sound Equalization, Electro-Acoustic Modeling and Feedback Cancellation

Florian Denk<sup>1</sup>, Steffen Vogl<sup>2</sup>, Henning Schepker<sup>1</sup>, Birger Kollmeier<sup>1</sup>, Matthias Blau<sup>2</sup>, <u>Simon Doclo<sup>1</sup></u>

<sup>1</sup> Dept. of Medical Physics and Acoustics and Cluster of Excellence "Hearing4All", University of Oldenburg, Germany

<sup>2</sup> Institut für Hörtechnik und Audiologie, Jade Hochschule Oldenburg

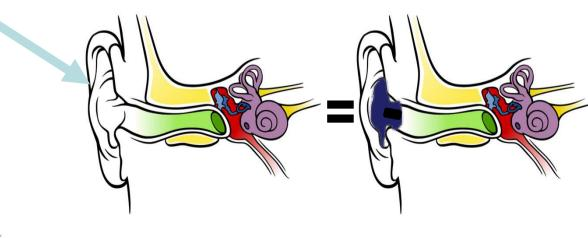






## Motivation: *HiFi* Hearing Device

- Current hearing devices: sound quality still limited (e.g., distortion, non-individualized, own voice, spatial impression)
- Aim: construct a *scalable hearing device* 
  - Acoustically Transparent: no degradation of perceived sound environment in "ground state"
  - Possibility to provide hearing support (e.g., amplification, DRC, noise reduction) when required









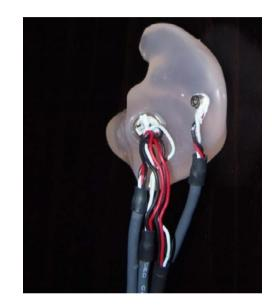
- Custom in-the-ear earpiece with relatively open acoustics
- Vent/core: 2 microphones and 2 receivers (woofer/tweeter)
- Concha: 1 microphone

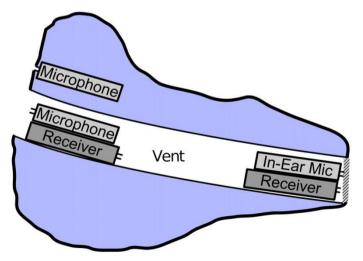
OLDENBURG

universitä

 Electronics interchangeable, insertion into individual silicone ear mould or generic earplugs









[Denk et al., International Journal of Audiology, 2017]





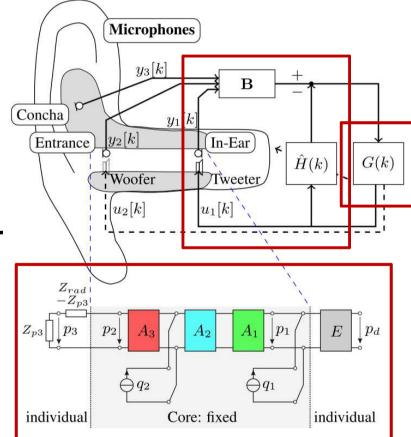
### **Transparent Hearing System**

# 1. Transparent sound presentation:

 Natural sound quality by equalizing to open-ear target response at eardrum

#### 2. Individualized Electro-Acoustic Model:

- Better understand acoustics
- Predict sound pressure and transfer functions (eardrum)



# 3. Acoustic Feedback cancellation

 Exploit multiple microphones to steer null towards position of receiver

- 4. Hearing support:
- Amplification and dynamic range compression
- Noise reduction (active/passive)
- Occlusion
  management



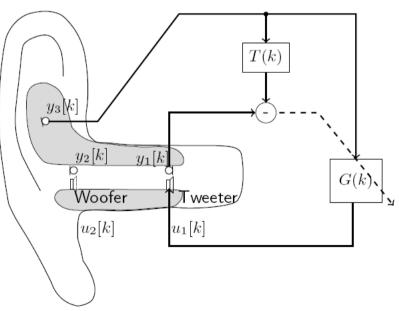




### 1. Transparent sound presentation

- Target pressure at eardrum = pressure that is (physically or perceptually) equal to pressure with open ear, i.e. individual head-related transfer function (HRTF)
  - Estimate target pressure based on outer microphone(s), e.g., frequency-dependent gain T
  - 2. Equalization with hearing device: adjust filter G(k) such that direct sound + device output = target
- In-Situ calibration routine, assuming that pressure at in-ear microphone and eardrum are similar

JADEHOCHSCHULE

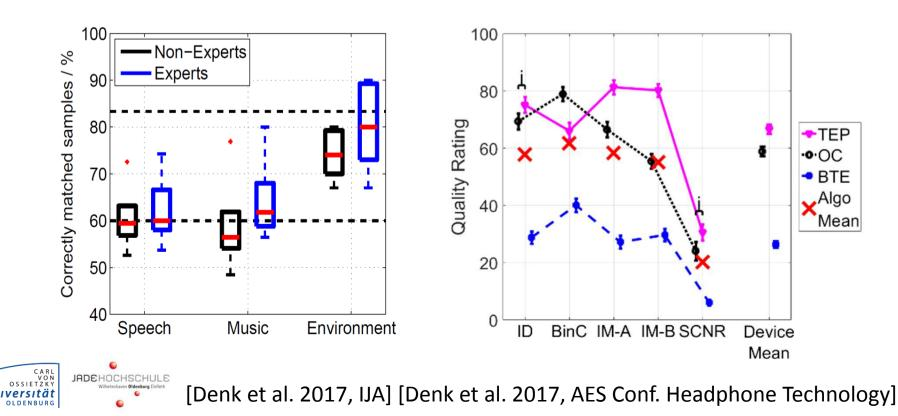






### 1. Transparent sound presentation

- Perceptual sound quality evaluation (NH subjects):
  - Transparency mode almost indistinguishable from (simulated) open ear canal condition, also in combination with HA processing
  - Significantly outperforms behind-the-ear (BTE)







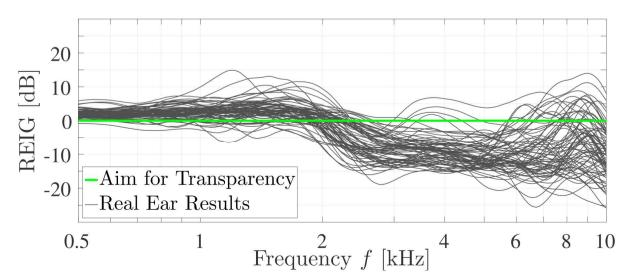
### 1. Transparent sound presentation

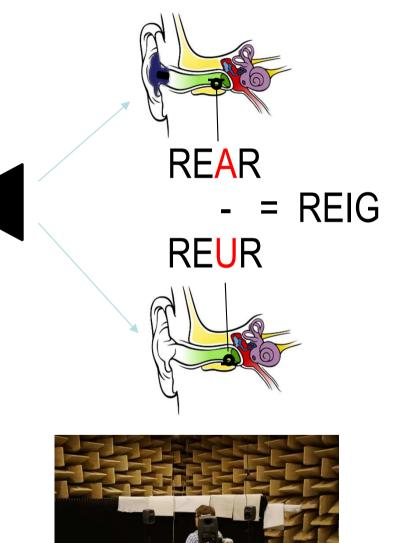
### • Physical Evaluation:

- Real-ear measurements on 12 subjects
- Real Ear Insertion Gain (REIG):0 dB for transparency

### Potential error sources:

- Estimation of target response
- Calibration: estimation of pressure at the eardrum ≠ inner-ear mic

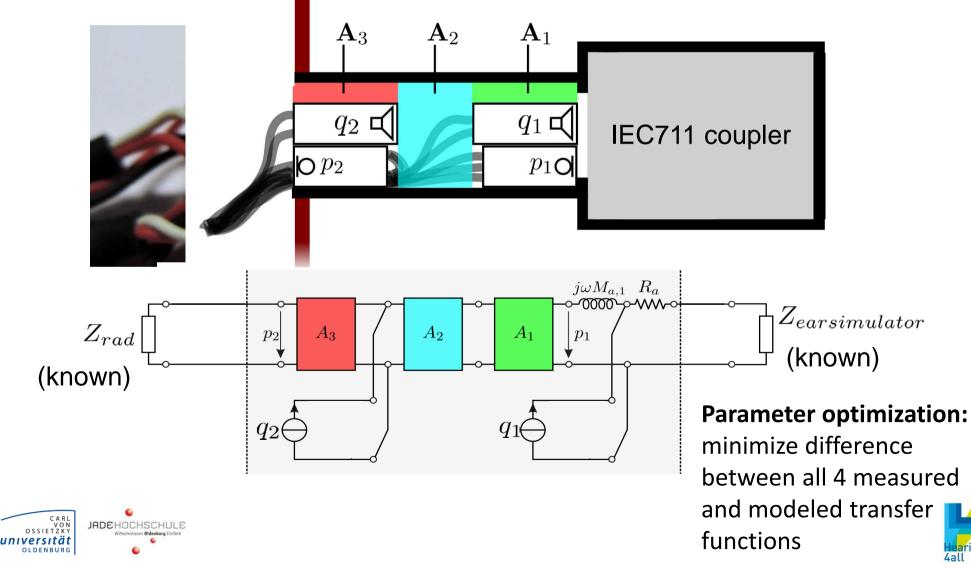






### 2. Electro-acoustic model

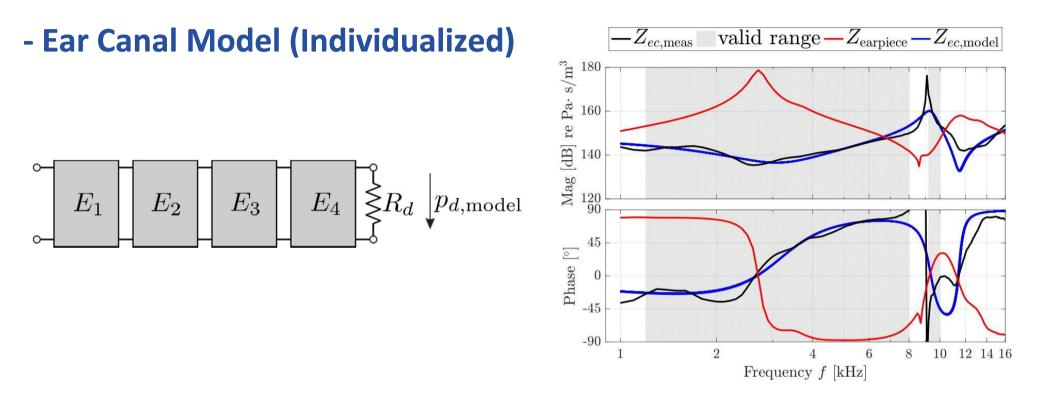
#### - Earpiece Model (Fixed)





### 2. Electro-acoustic model

OLDENBURG



**Parameter optimization** (4 radii, 1 length, 1 resistive load) by minimizing the difference between measured and modeled ear canal (Nelder-Mead simplex optimization procedure):

$$J(p) = \sum_{\substack{f_{\text{valid}}\\ \text{ossietzxy}\\ \text{ossietzxy}\\ \text{ossietzxy}}} (db(Z_{ec,\text{meas}}) - db(Z_{ec,\text{model}}(p)))^2 + 10 \cdot (arg(Z_{ec,\text{meas}}) - arg(Z_{ec,\text{model}}(p)))^2$$



### 2. Electro-acoustic model

#### - Evaluation (sound pressure at ear drum) for 12 subjects

VON

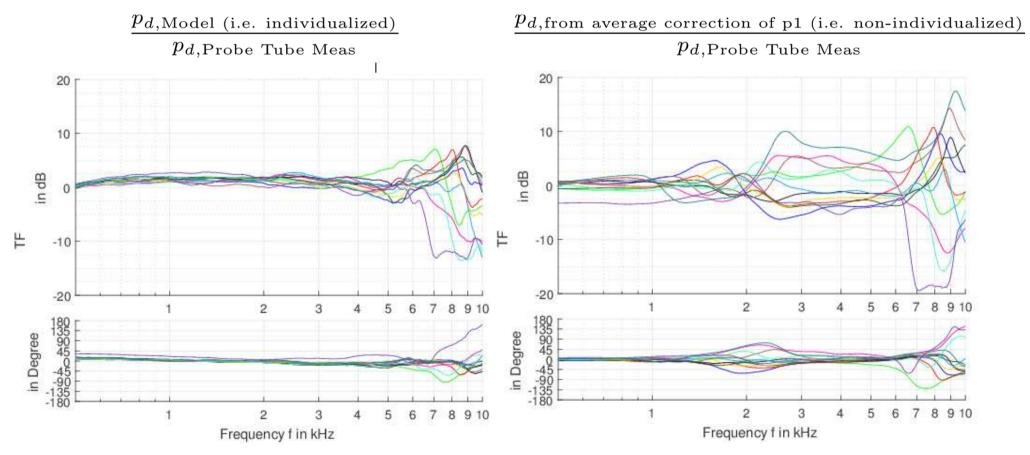
universität oldenburg

OSSIETZKY

CARL VON OSSIETZKY

UNIVERSITÄT

JADEHOCHSCHULE



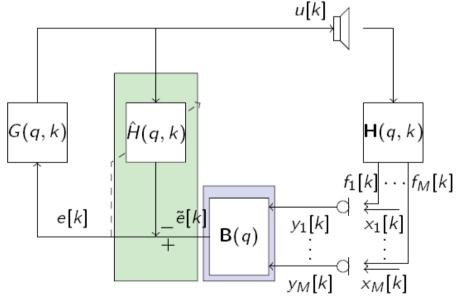
#### accurate prediction of sound pressure at ear drum using individualized electro-acoustic model up to about 6 kHz





## 3. Acoustic feedback cancellation

- Several approaches for acoustic feedback cancellation in hearing aids:
  - 1. Feedforward suppression
  - 2. Adaptive feedback cancellation (prediction error method, probe noise)
  - 3. Spatial filtering methods exploiting multiple microphones
- Approach: fixed beamformer steering spatial null towards position of hearing aid receiver → theoretically perfect feedback cancellation possible
- Extension: reduction of residual feedback using adaptive filter









## 3. Acoustic feedback cancellation

- Assumptions:
  - Time-invariance of the acoustic feedback paths
  - Availability of multiple (measured) acoustic feedback paths
- Different optimization criteria: compute coefficients b of null-steering beamformer by minimizing cost function (least-squares, minimax)
- Increase robustness by including all available feedback paths H<sub>i</sub>, i=1...I

$$\frac{\min_{\mathbf{b}} \quad J(\mathbf{b})}{\text{subject to} \quad B_{m_0}(q) = q^{-L_d}} \qquad J_{rLS}(\mathbf{b}) = \sum_{i=1}^{l} \sum_{n=0}^{N_{FFT}-1} |\mathbf{H}_i^H(\omega_n)\mathbf{B}(\omega_n)|^2 \\ J_{rMM}(\mathbf{b}) = \max_{\omega_n, i=1, \dots, l} |\mathbf{B}^H(\omega_n)\mathbf{H}_i(\omega_n)|^2$$

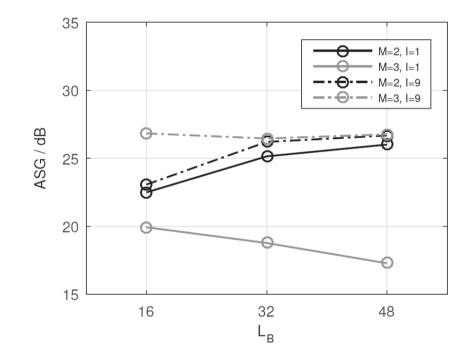
 Note: directional response of beamformer for external signals is not explicitly constrained/optimized





### 3. Acoustic feedback cancellation

- Feedback cancellation performance [Schepker et al., ITG2016]
- **Directional response of beamformer** (relative to entrance microphone)



(robust) average ASG improvement of more than 20 dB

 $20 \log_{10} |\tilde{D}(f,\theta_j)/D_2(f,\theta_j)| \; [\mathrm{dB}]$ 2 f=250 Hz f=500 Hz f=1000 H -6 f=2000 H =f=4000 Hz f=8000 Hz -8 -180 -120-60 0 60 120180 Incident angle  $\theta$  [°]

small variations in directional response of approximately ± 4dB



VON

universität oldenburg

OSSIETZKY



### **Conclusion and outlook**

Acoustically transparent hearing device:

OLDENBURG

- Earpiece with multiple integrated microphones and receivers
- Allows for individualized sound pressure equalization and beamforming for acoustic feedback cancellation
  - Transparency mode almost indistinguishable from open ear canal
  - Robust ASG improvement of more than 20 dB
- Real-time demonstrator available

#### Outlook:

- Integration of individualized electro-acoustic model into equalization procedure
- Combined solutions for equalization and acoustic feedback cancellation (exploting multiple receivers)
- Integration with hearing support (e.g., noise suppression) and occlusion management

CARL VOR OSSIETZKY UNIVERSITÄT OLDENBURG







### Acknowledgments / references



- Denk, F. et al. (2017) <u>An Individualised Acoustically Transparent Earpiece for Hearing Devices</u>, International Journal of Audiology (Early Online).
- H. Schepker, L. T. T. Tran, S. E. Nordholm, S. Doclo, "Combining null-steering and adaptive filtering for acoustic feedback cancellation in a multi-microphone earpiece," in *Proc. European Signal Processing Conference (EUSIPCO)*, Kos, Greece, Aug. 2017.
- H. Schepker, L. T. T. Tran, S. Nordholm, S. Doclo, "Null-steering beamformer for acoustic feedback cancellation in a multimicrophone earpiece optimizing the maximum stable gain," in *Proc. IEEE International Conference on Acoustics, Speech, and Signal Processing*, New Orleans, USA, Mar. 2017
- H. Schepker, L. T. T. Tran, S. Nordholm, S. Doclo, "A Robust Null-Steering Beamformer for Acoustic Feedback Cancellation for a Multi-Microphone Earpiece," in *Proc. ITG Conference on Speech Communication*, Paderborn, Germany, Oct. 2016.
- H. Schepker, L. T. T. Tran, S. Nordholm, S. Doclo, "Acoustic feedback cancellation for a novel hearing aid design using nullsteering," in Proc. International Workshop on Acoustic Signal Enhancement (IWAENC), Xi'an, China, Sep. 2016.
- Denk, F. et al. (2016). <u>High-Fidelity Hearing Instruments: Evaluating Listening Quality of a new Prototype using a Method for</u> <u>Evaluating Modified Listening (MEML)</u>, in *Proc. AES* Conference *on Headphone Technology*, Aalborg, Denmark.

CARL VON OSSIETZKY Universität OLDENBURG





Deutscher Akademischer Austausch Dienst German Academic Exchange Service

